HALO

Ideal for task, accent, office, cove, and utility, under and above cabinet lighting display, the Halo Undercabinet low-profile design delivers maximum energy savings with easy installation. Each fixture is equipped with a seleCCTable switch that allows users to customize color temperature of 2700K, 3000K and 4000K in 90 CRI. Fixtures are available in 9", 18", 24", 36" and 48" lengths with Matte White and Matte Black finishes. Each unit has an integrated on-off switch and offers smooth dimming down to 5% using standard dimmers\*\*. Multiple wiring options make installation a simple task.

Catalog #	Туре
Project	
Comments	Date
Prepared by	

## SPECIFICATION FEATURES

# **Even Light Distribution**

Specialized optical system consisting of tightly clustered proximity phosphor LEDs, advanced optical chamber coatings and lens materials resulting in soft illumination with high efficiency. These fixtures are ideal for task lighting.

## **Color Temperature**

3 position external SeleCCTable color temperature switch allows users to choose between 2700K, 3000K, and 4000K and adjust per their lighting needs.

# Wiring Flexibility

Use any combination of three different wiring methods:Bring flexible conduit or Romex directly to the 120V fixture. Conduit connector and romex strain relief hardware is included with each fixture. Otherwise users can utilize the available splice box and plug in connectors (sold separately) and to link additional fixtures to the circuit (See instructions sheets for more detail).\* Link any combination of fixtures up to 450W total load using connectors.

## **Durable Low Profile Housing**

Extruded aluminum housing and color matched end caps with a sleek over all height less than 1".

## Mounting

Each unit is secured directly to the mounting surface with two integral fasteners keeping installation costs and efforts low. Can be mounted in horizontal and vertical orientations.

# **Optional Accessories**

Optional splice box has a connection port on each side to allow for runs in either or both directions. Includes Romex/1/2" conduit connector. Various connector cable options and lengths provide flexibility of mounting location.

# **Finish Options**

Fixtures and accessories are available in both White (P) and Matte Black (MB) finishes.

## **Electronic Driver & Dimming**

Electronic driver provides flicker free light output and noise free operation. Designed for continuous dimming (ELV or TRIAC) down to 5% with compatible dimmers.\*\*

# **Compliance & Certifications**

- cULus listed
- Can be used to meet IECC, ASHRAE commercial and residential standards
- FCC Class B residential
- Damp location listed
- ENERGY STAR® certified
- Title 24
- Closet-Rated

#### **Factory Defaults**

The fixtures are factory pre-set to 3000K.

# Warranty

Five-year limited warranty, consult website for details. www.cooperlighting.com

# •



**HU11** 

Value LED Undercabinet



2700K • 3000K • 4000K



## **ENERGY DATA**

Power Factor: >0.9 THD: <20% Color Temperature: SeleCCTable 2700K, 3000K, 4000K Color Rendering Index: 90 Nominal Lumens/Ft: 300





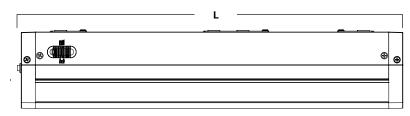




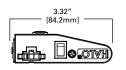


Can be used to comply with California Title 24 High Efficacy requirements. Certified to California Appliance Efficiency Database under JA8.

# DIMENSIONS



Size Description	9 in. Nominal	18 in. Nominal	24 in. Nominal	36 in. Nominal	48 in. Nominal	
Length "L"	<b>ngth "L"</b> 8.98" [228.1mm] 16.		23.98" [609.1mm]	32.44" [824mm]	47.18" [1,198.4mm]	
Wattage	4.5	8.0	11.0	15.5	21.0	
Lumens***	300	560	785	1125	1540	





\* Plug in wire option is only available on either end (side) of the fixture. Back wire option is for romex or flexible conduit wiring only.

[25mm]

- $\hbox{\tt ** See our website for dimming guidance information. } www.cooperlighting.com$
- \*\*\* Performance metrics are measured at 3000K. The factory setting is 3000K.



# ORDERING INFORMATION

SAMPLE NUMBER: HU1118D9SP (18 inch Dimmable fixture, SeleCCTable Color temperature, White Finish)

Family	Length	Dimming	Color Temperature	Finish
HU11 =Halo Integrated Undercabinet	09=9" 18=18" 24=24" 36=36" 48=48"	<b>D9</b> =Dimmable	<b>S</b> =Selectable (2700K, 3000K, 4000K)	P=White MB=Matte Black

1. 9" cannot be linked with direct-wire. Requires daisy chain connector accessory.

# **CONNECTORS & ACCESSORIES**



**HU101** 3" Daisy Chain Connector



HU102 6" Daisy Chain Connector



**HU1010** 12" Daisy Chain Connector



HU1011 18" Daisy Chain Connector



HU103 24" Daisy Chain Connector



**HU104** 120" Daisy Chain Connector



HU115 48" Power Cord - 120V only



HU109 Splice Box



HU107 1-1/2" Male-to-Male Connector



HU10MS Master Switch

 $\textbf{Finish: P} = \textbf{White; MB} = \textbf{Matte Black} \quad \textbf{Example: } \textbf{HU101P} = 3" \textbf{ Daisy Chain Connector, White}$ 

# **Fixture Application Illustration**

**MOUNTING HEIGHT 18"** 

Top Number Report: HU1109D9SMB-3000K.IES

Middle Number

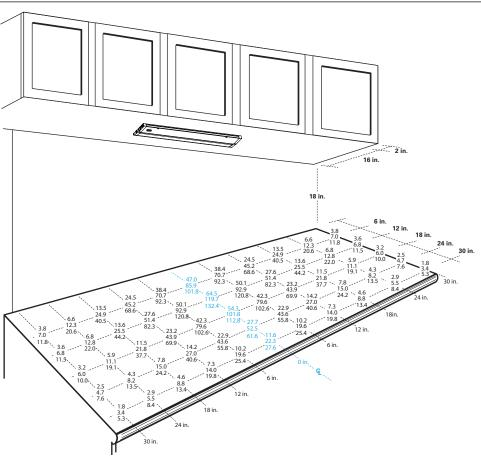
Report: HU1118D9SMB-3000K.IES

Bottom Number

Report: HU1124D9SMB-3000K.IES

Countertop 60" x 30"

Diagram not to scale.



## 18" Mounting Height

Top Number Report - HU1109D9SMB-3000K Middle Number Report - HU1118D9SMB-3000K Bottom Number Report - HU1124D9SMB-3000K

	Width											
30in	24in	18in	12in	6in	0in	6in	12in	18in	24in	30in		
3.8	6.6	13.5	24.5	38.4	47.0	38.4	24.5	13.5	6.6	3.8		
7.0	12.3	24.9	45.2	70.7	85.9	70.7	45.2	24.9	12.3	7.0	6 in	
11.8	20.6	40.5	68.6	92.3	101.8	92.3	68.6	40.5	20.6	11.8		
3.6	6.8	13.6	27.6	50.1	64.5	50.1	27.6	13.6	6.8	3.6		
6.8	12.8	25.5	51.4	92.9	119.7	92.9	51.4	25.5	12.8	6.8	12 in	
11.5	22.0	44.2	82.3	120.8	132.4	120.8	82.3	44.2	22.0	11.5		
3.2	5.9	11.5	23.2	42.3	54.3	42.3	23.2	11.5	5.9	3.2		_
6.0	11.1	21.8	43.9	79.6	101.8	79.6	43.9	21.8	11.1	6.0	18 in	Length
10.0	19.1	37.7	69.9	102.6	112.8	102.6	69.9	37.7	19.1	10.0		
2.5	4.3	7.8	14.2	22.9	27.7	22.9	14.2	7.8	4.3	2.5		
4.7	8.2	15.0	27.0	43.6	52.5	43.6	27.0	15.0	8.2	4.7	24 in	
7.6	13.5	24.2	40.6	55.8	61.6	55.8	40.6	24.2	13.5	7.6		
1.8	2.9	4.6	7.3	10.2	11.6	10.2	7.3	4.6	2.9	1.8		
3.4	5.5	8.8	14.0	19.6	22.3	19.6	14.0	8.8	5.5	3.4	30 in	
5.3	8.4	13.4	19.8	25.4	27.6	25.4	19.8	13.4	8.4	5.3		

## 15" Mounting Height

Top Number Report - HU1109D9SMB-3000K Middle Number Report - HU1118D9SMB-3000K Bottom Number Report - HU1124D9SMB-3000K

	Width											
30in	24in	18in	12in	6in	0in	6in	12in	18in	24in	30in		
3.0	5.5	12.0	23.8	41.7	54.2	41.7	23.8	12.0	5.5	3.0		
5.6	10.2	22.2	43.8	76.6	99.2	76.6	43.8	22.2	10.2	5.6	6 in	
9.7	17.9	37.9	70.6	100.8	111.3	100.8	70.6	37.9	17.9	9.7		
2.9	5.7	12.4	28.6	63.0	90.4	63.0	28.6	12.4	5.7	2.9		
5.4	10.7	23.0	53.3	116.9	167.5	116.9	53.3	23.0	10.7	5.4	12 in	
9.4	19.4	43.8	96.7	156.1	168.3	156.1	96.7	43.8	19.4	9.4	]	
2.5	4.8	10.3	23.7	51.9	73.9	51.9	23.7	10.3	4.8	2.5		_
4.7	9.2	19.4	44.9	98.2	139.4	98.2	44.9	19.4	9.2	4.7	18 in	Length
8.1	16.6	36.8	80.4	129.5	139.9	129.5	80.4	36.8	16.6	8.1	1	
1.9	3.4	6.6	13.2	23.8	30.3	23.8	13.2	6.6	3.4	1.9		
3.6	6.6	12.7	25.1	45.4	57.8	45.4	25.1	12.7	6.6	3.6	24 in	
6.0	11.2	21.7	40.2	58.4	64.5	58.4	40.2	21.7	11.2	6.0		
1.4	2.2	3.6	6.1	8.9	10.4	8.9	6.1	3.6	2.2	1.4		
2.6	4.2	7.0	11.6	17.3	20.1	17.3	11.6	7.0	4.2	2.6	30 in	
4.0	6.6	10.9	16.9	22.3	24.4	22.3	16.9	10.9	6.6	4.0		



of their respective owners.